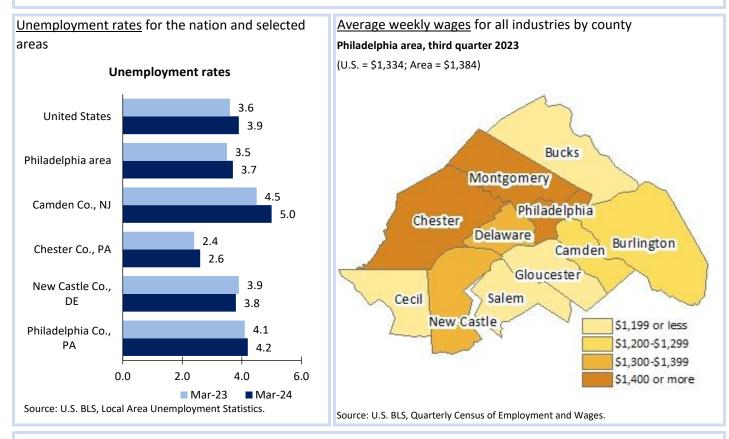
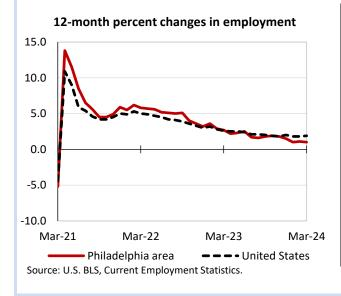
Philadelphia area Economic Summary

Updated May 03, 2024

This summary presents a sampling of economic information for the area; supplemental data are provided for regions and the nation. Subjects include **unemployment**, **employment**, **wages**, **prices**, **spending**, and **benefits**. All data are not seasonally adjusted and some may be subject to revision. Area definitions may differ by subject. For more area summaries and geographic definitions, see <u>www.bls.gov/regions/economic-summaries.htm</u>.



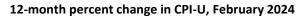
Over-the-year changes in employment on nonfarm payrolls and employment by major industry sector

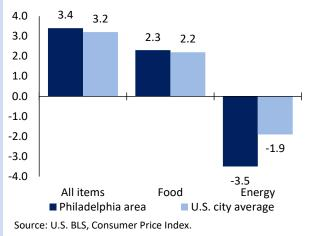


Philadelphia area employment (number in thousands)	Mar. 2024	Change from Mar. 2023 to Mar. 2024		
		Number	Percent	
Total nonfarm	3,084.1	31.5	1.0	
Mining, logging, and construction	120.0	-2.4	-2.0	
Manufacturing	181.4	0.5	0.3	
Trade, transportation, and utilities	535.2	-8.4	-1.5	
Information	52.9	-1.3	-2.4	
Financial activities	229.9	1.0	0.4	
Professional and business services	490.2	-7.8	-1.6	
Education and health services	734.5	33.5	4.8	
Leisure and hospitality	267.4	5.4	2.1	
Other services	123.0	1.2	1.0	
Government	349.6	9.8	2.9	
Source: U.S. BLS, Current Employment Statistics.				

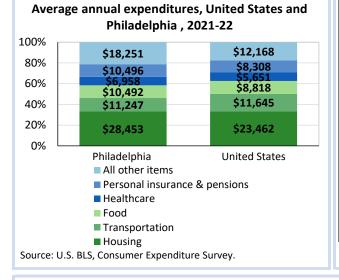


Over-the-year change in the <u>prices paid by urban</u> <u>consumers</u> for selected categories





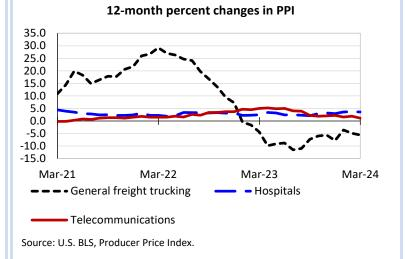
Average annual spending and percent distribution for selected categories



Employer costs per hour worked for wages and

selected employee benefits by geographic division

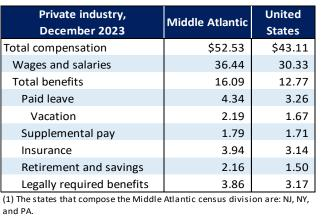
Over-the-year changes in the selling <u>prices received by</u> <u>producers</u> for selected industries nationwide



Philadelphia area	United States
\$32.64	\$31.48
83.46	84.84
51.66	55.54
47.33	45.94
32.72	32.42
27.82	23.69
26.54	30.35
	\$32.64 83.46 51.66 47.33 32.72 27.82

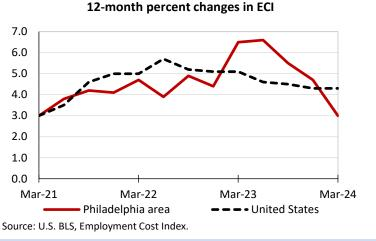
Average hourly wages for selected occupations

Over-the-year changes in wages and salaries



Source: U.S. BLS, Employer Costs for Employee Compensation.

Mid-Atlantic Information Office • BLSinfoPhiladelphia@bls.gov • https://www.bls.gov/regions/mid-atlantic • 215-597-3282



BLS