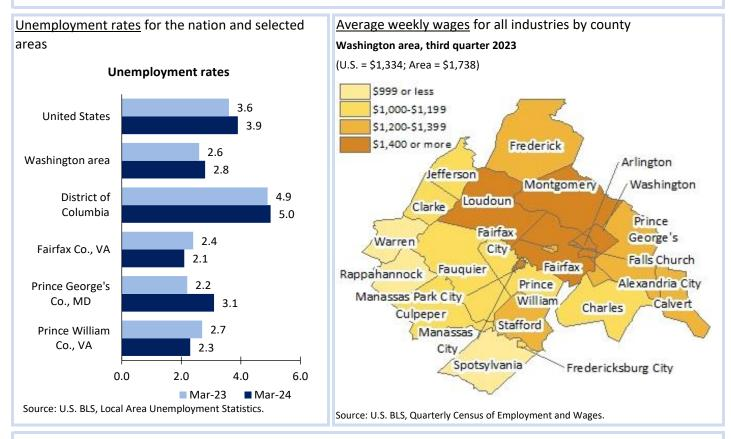
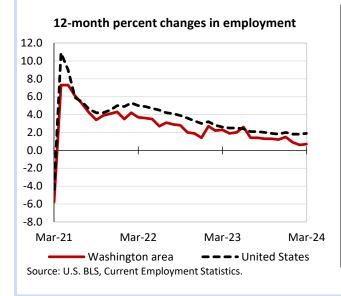
Washington, DC area Economic Summary

Updated May 03, 2024

This summary presents a sampling of economic information for the area; supplemental data are provided for regions and the nation. Subjects include **unemployment, employment, wages, prices, spending,** and **benefits**. All data are not seasonally adjusted and some may be subject to revision. Area definitions may differ by subject. For more area summaries and geographic definitions, see <u>www.bls.gov/regions/economic-summaries.htm</u>.



Over-the-year changes in employment on nonfarm payrolls and employment by major industry sector

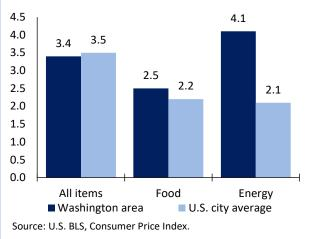


Washington area employment (number in thousands)	Mar. 2024	Change from Mar. 2023 to Mar. 2024	
		Number	Percent
Total nonfarm	3,361.3	23.9	0.7
Mining, logging, and construction	160.3	-2.5	-1.5
Manufacturing	57.9	1.2	2.1
Trade, transportation, and utilities	400.6	1.8	0.5
Information	79.6	-2.2	-2.7
Financial activities	150.8	-3.8	-2.5
Professional and business services	804.9	-6.0	-0.7
Education and health services	464.7	12.2	2.7
Leisure and hospitality	310.9	0.6	0.2
Other services	194.3	2.3	1.2
Government	737.3	20.3	2.8

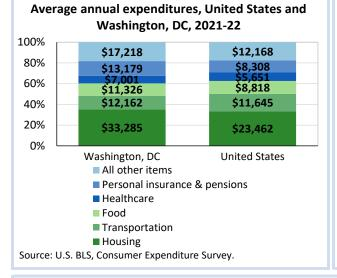


Over-the-year change in the prices paid by urban consumers for selected categories

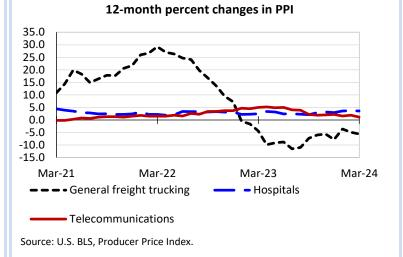




Average annual spending and percent distribution for selected categories



Over-the-year changes in the selling prices received by producers for selected industries nationwide



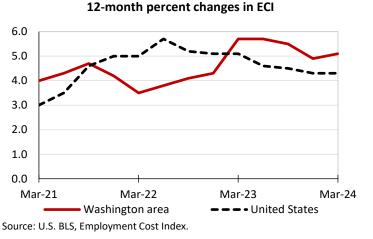
Washington United Occupation area States All occupations \$42.49 \$31.48 107.64 Lawyers 84.84 **Economists** 75.92 63.78 **Political scientists** 71.02 63.47 Statisticians 61.64 52.50 Public relations specialists 52.28 37.37 Social science research assistants 34.39 29.99 Source: U.S. BLS, Occupational Employment and Wage Statistics, May 2023.

Over-the-year changes in wages and salaries



Source: U.S. BLS, Employer Costs for Employee Compensation.

Mid-Atlantic Information Office • BLSinfoPhiladelphia@bls.gov • https://www.bls.gov/regions/mid-atlantic • 215-597-3282



Average hourly wages for selected occupations

Employer costs per hour worked for wages and selected employee benefits by geographic division