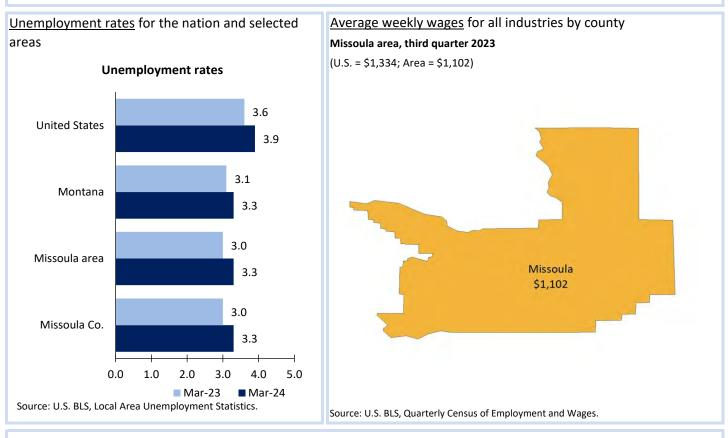
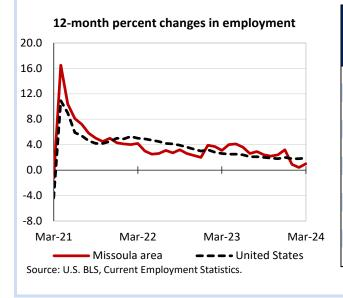
Missoula Area Economic Summary

Updated May 07, 2024

This summary presents a sampling of economic information for the area; supplemental data are provided for regions and the nation. Subjects include **unemployment, employment, wages, prices, spending,** and **benefits**. All data are not seasonally adjusted and some may be subject to revision. Area definitions may differ by subject. For more area summaries and geographic definitions, see <u>www.bls.gov/regions/economic-summaries.htm</u>.



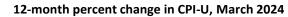
Over-the-year changes in employment on nonfarm payrolls and employment by major industry sector

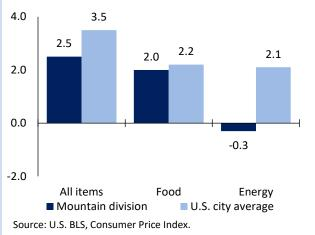


Missoula area employment (number in thousands)	Mar. 2024	Change from Mar. 2023 to Mar. 2024	
		Number	Percent
Total nonfarm	67.6	0.7	1.0
Mining, logging, and construction	-	-	-
Manufacturing	-	-	-
Trade, transportation, and utilities	13.5	0.1	0.7
Information	-	-	-
Financial activities	-	-	-
Professional and business services	7.9	0.1	1.3
Education and health services	12.8	0.2	1.6
Leisure and hospitality	8.1	0.1	1.3
Other services	-	-	-
Government	11.0	0.0	0.0
Source: U.S. BLS, Current Employment Statistics.			

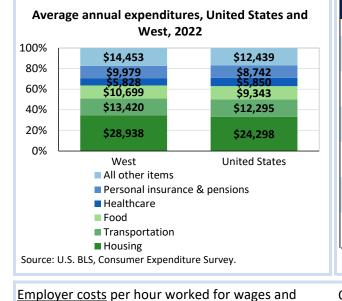


Over-the-year change in the <u>prices paid by urban</u> <u>consumers</u> for selected categories

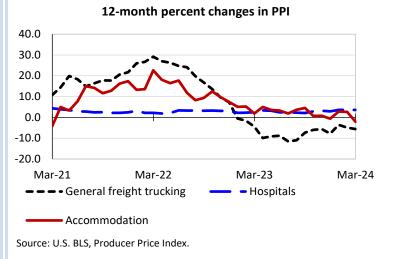




Average annual spending and percent distribution for selected categories




Over-the-year changes in the selling prices received by producers for selected industries nationwide



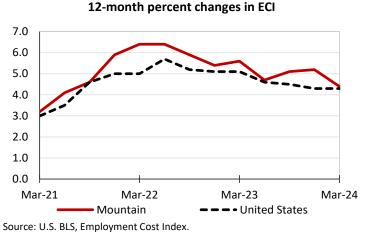
Average hourly wages for selected occupations

Occupation	Missoula area	United States	
All occupations	\$26.68	\$31.48	
Registered nurses	39.17	45.42	
Office clerks, general	20.75	20.94	
Stockers and order fillers	17.29	18.27	
Retail salespersons	17.01	17.64	
Fast food and counter workers	13.66	14.48	
Bartenders	11.91	17.83	
Source: U.S. BLS, Occupational Employment and Wage Statistics, May 2023.			

Over-the-year changes in wages and salaries



Source: U.S. BLS, Employer Costs for Employee Compensation.



Mountain-Plains Information Office • BLSinfoKansascity@bls.gov • https://www.bls.gov/regions/mountain-plains • 816-285-7000

