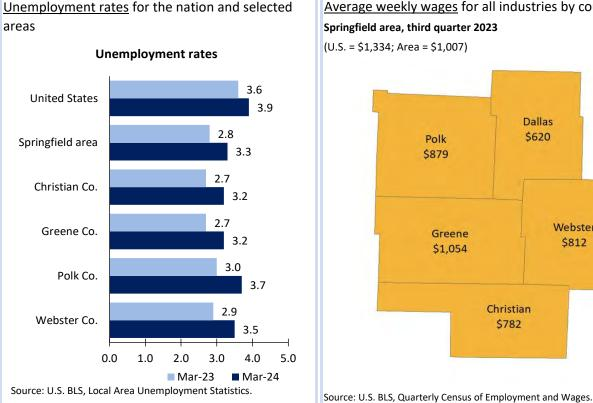
Springfield, MO Area Economic Summary

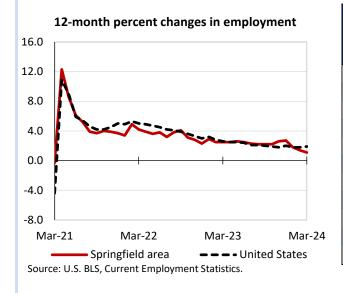
Updated May 07, 2024

This summary presents a sampling of economic information for the area; supplemental data are provided for regions and the nation. Subjects include **unemployment, employment, wages, prices, spending,** and **benefits**. All data are not seasonally adjusted and some may be subject to revision. Area definitions may differ by subject. For more area summaries and geographic definitions, see www.bls.gov/regions/economic-summaries.htm.





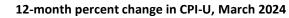
Over-the-year changes in employment on nonfarm payrolls and employment by major industry sector

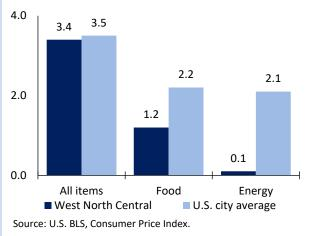


Springfield area employment	Springfield area employment (number in thousands)	Change from Mar. 2023 to Mar. 2024	
(number in thousands)		Number	Percent
Total nonfarm	236.2	2.5	1.1
Mining, logging, and construction	10.8	-0.1	-0.9
Manufacturing	19.4	-0.2	-1.0
Trade, transportation, and utilities	54.0	0.6	1.1
Information	3.1	-0.1	-3.1
Financial activities	12.7	0.1	0.8
Professional and business services	24.7	-1.4	-5.4
Education and health services	47.3	2.9	6.5
Leisure and hospitality	22.7	0.1	0.4
Other services	10.1	0.2	2.0
Government	31.4	0.4	1.3

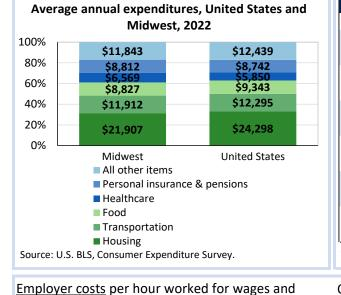


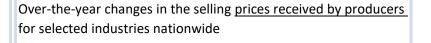
Over-the-year change in the <u>prices paid by urban</u> <u>consumers</u> for selected categories

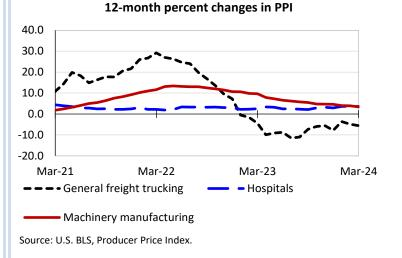




<u>Average annual spending</u> and percent distribution for selected categories



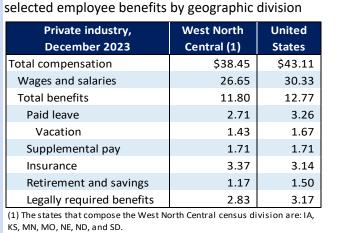




Average hourly wages for selected occupations

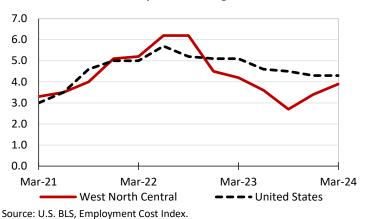
Occupation	Springfield, MO	United States	
All occupations	\$25.06	\$31.48	
Registered nurses	32.75	45.42	
Welders, cutters, solderers, and brazers	22.86	25.31	
Shipping, receiving, and inventory clerks	18.77	20.54	
assistants, except legal, medical, and	18.71	21.87	
Stockers and order fillers	17.45	18.27	
Cooks, institution and cafeteria	15.27	17.27	
Source: U.S. BLS, Occupational Employment and Wage Statistics, May 2023.			

Over-the-year changes in wages and salaries



Source: U.S. BLS, Employer Costs for Employee Compensation.

Mountain-Plains Information Office • BLSinfoKansascity@bls.gov • https://www.bls.gov/regions/mountain-plains • 816-285-7000



12-month percent changes in ECI

BL