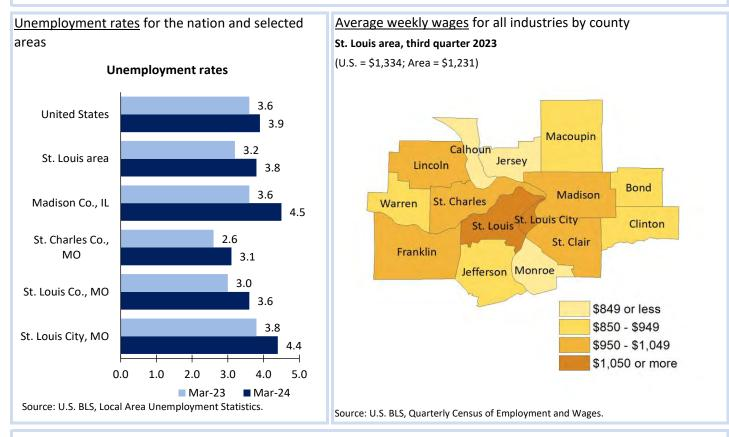
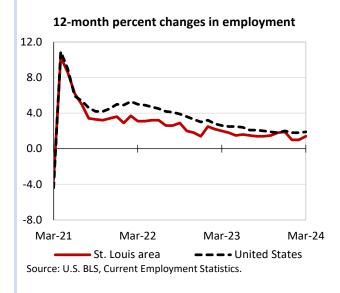
# St. Louis Area Economic Summary

## Updated May 07, 2024

This summary presents a sampling of economic information for the area; supplemental data are provided for regions and the nation. Subjects include **unemployment**, **employment**, **wages**, **prices**, **spending**, and **benefits**. All data are not seasonally adjusted and some may be subject to revision. Area definitions may differ by subject. For more area summaries and geographic definitions, see <u>www.bls.gov/regions/economic-summaries.htm</u>.



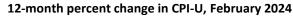
Over-the-year changes in employment on nonfarm payrolls and employment by major industry sector

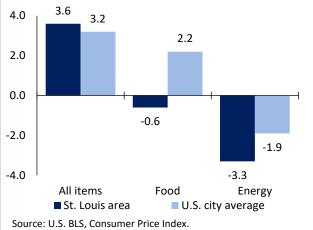


St. Louis area employment (number in thousands)	Mar. 2024	Change from Mar. 2023 to Mar. 2024	
		Number	Percent
Total nonfarm	1,435.7	19.4	1.4
Mining, logging, and construction	76.9	3.1	4.2
Manufacturing	117.3	-0.6	-0.5
Trade, transportation, and utilities	263.9	2.9	1.1
Information	29.1	-0.1	-0.3
Financial activities	95.2	-1.0	-1.0
Professional and business services	214.6	-5.7	-2.6
Education and health services	279.0	10.5	3.9
Leisure and hospitality	148.3	5.9	4.1
Other services	53.5	1.2	2.3
Government	157.9	3.2	2.1

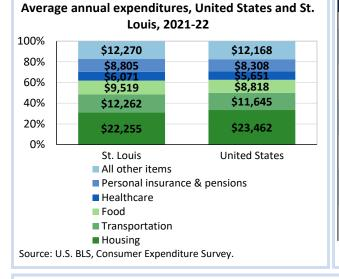


Over-the-year change in the <u>prices paid by urban</u> <u>consumers</u> for selected categories





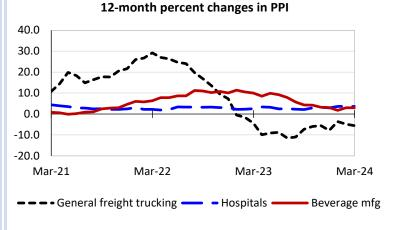
<u>Average annual spending</u> and percent distribution for selected categories



Employer costs per hour worked for wages and

selected employee benefits by geographic division

Over-the-year changes in the selling <u>prices received by producers</u> for selected industries nationwide



Source: U.S. BLS, Producer Price Index.

St. Louis area	United States
\$29.76	\$31.48
52.36	62.18
47.15	50.44
39.26	43.65
18.55	18.27
18.18	19.04
16.77	17.34
	\$29.76 52.36 47.15 39.26 18.55 18.18

#### Average hourly wages for selected occupations

### Over-the-year changes in wages and salaries



Source: U.S. BLS, Employer Costs for Employee Compensation.

Mountain-Plains Information Office • BLSinfoKansascity@bls.gov • https://www.bls.gov/regions/mountain-plains • 816-285-7000

