Current Employment Statistics Highlights

Detailed Industry Employment Analysis

Contents Summary Mining & Logging Construction Manufacturing Wholesale Trade **Retail Trade** Transportation, Warehousing, & Utilities Information **Financial Activities Professional & Business Services** Private Education & Health Services Leisure & Hospitality **Other Services** Government

Current Employment Statistics Highlights



October 2017

Release Date: November 3, 2017

Prepared by Analysts of the National Estimates Branch Current Employment Statistics Survey U.S. Bureau of Labor Statistics

> 202-691-6555 Email CES



Current Employment Statistics Summary, October 2017

Nonfarm payroll employment rose by 261,000 in October after changing little in September. Over the past 12 months, employment increased by an average of 167,000 per month. In October, employment rose in food services, professional and business services, manufacturing, and healthcare.

The employment change for August was revised up from +169,000 to +208,000, and the change for September was revised up from -33,000 to +18,000.

Average hourly earnings for all employees on private, nonfarm payrolls changed little in October (-1 cent), after rising by 12 cents in September. Average weekly hours, at 34.4 hours, remained unchanged in October.

+106,000 Leisure and Hospitality

Employment in food services and drinking places rose by 89,000 in October, after declining by 98,000 in September, which reflect in park. Impacts of Hurricanes Irma and Harvey.

Employment in total nonfarm Over-the-month change, January 2014-October 2017 Seasonally adjusted, in thousands 400 344 350 329 321 312 297₂₉₁ 300 261 254 250 210 200 90 150 100 50 n

Jan-16

Bureau of Labor Statistics, Current Employment Statistics, November 03, 2017. Most recent 2 months of data are preliminary.

Jan-15

Jul-15

Over-the-month change

Professional and business services added 50,000 jobs in October. Over the year, job growth has averaged 45,000 per month.

Jul-14

Manufacturing employment rose by 24,000 in October. Within the sector, computer and electronic products added 5,000 jobs, and chemicals added 4,000 jobs. Since reaching a trough in November 2016, manufacturing employment has grown by 156,000.

Jan-17

+24,000 Manufacturing

Jan-14

+50,000 Professional and Business Services

Summary Mining & Logging

Construction Manufa

Trade: Manufacturing Wholesale Retail

Transp., le Warehousing & Utilities

Information Financial Activities

Professional & Business Services

Private Education & Health

Services

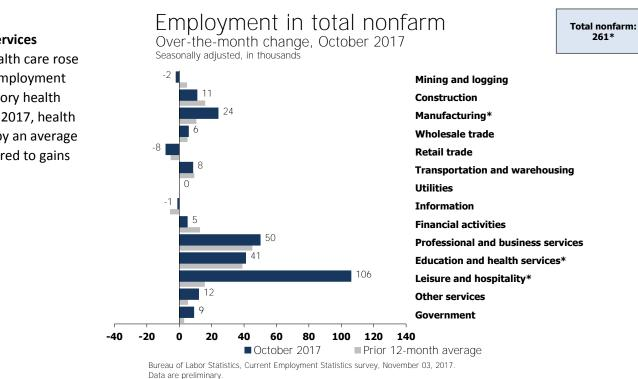
Jul-16

Annual average

Leisure & Other Hospitality Services

Jul-17





Current Employment Statistics Survey Summary, October 2017

+41,000 Education and Health Services

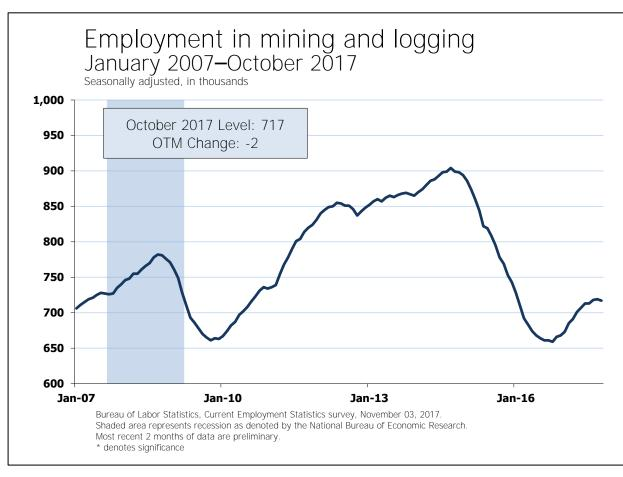
In October, employment in health care rose by 22,000. Within the industry, employment continued to trend up in ambulatory health care services (+16,000). So far in 2017, health care employment has increased by an average of 24,000 jobs per month, compared to gains averaging 32,000 in 2016.

> Data are preliminary. * denotes significance

Summary	Mining & Logging	Construction	Manufacturing	Trade: Wholesale Retail	Transp., Warehousing & Utilities	Information	Financial Activities	Professional & Business Services	Private Education & Health Services	Leisure & Hospitality	Other Services	Government
---------	---------------------	--------------	---------------	-------------------------------	--	-------------	-------------------------	--	--	--------------------------	-------------------	------------



Mining and Logging

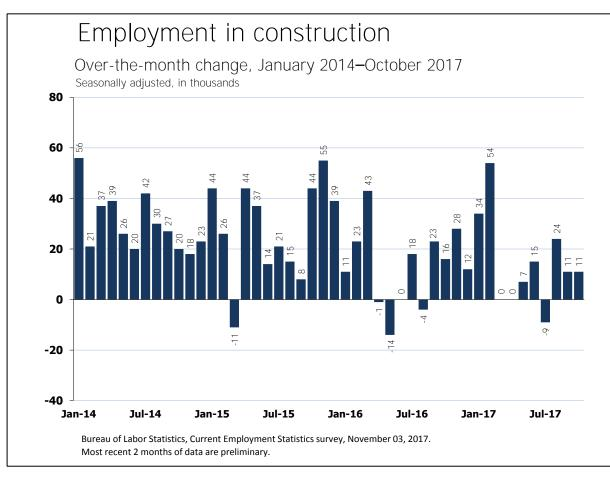


Employment in mining and logging changed little (-2,000) in October. Since an employment trough in October 2016, the industry has added 58,000 jobs. Economic indicators for the industry were mixed in October. The price of West Texas Intermediate <u>oil</u> rose 5 percent over the month, while the number of active <u>rigs</u> decreased.

Private Trade: Professional Transp., Mining & Financial Education Leisure & Other Summary Construction Manufacturing Wholesale Warehousing Information & Business Government Activities & Health Hospitality Services Logging Retail & Utilities Services Services



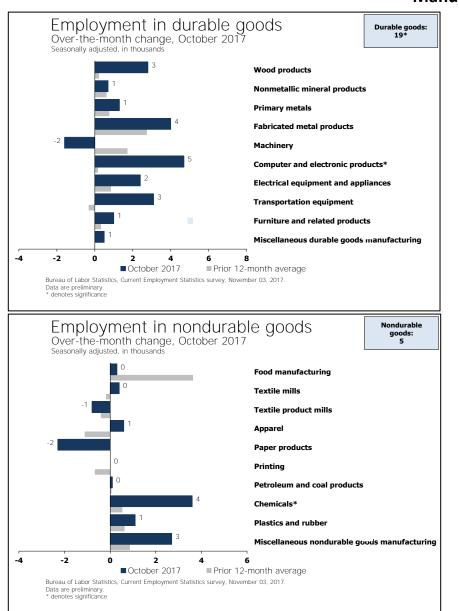
Construction



Construction employment changed little (+11,000) in October. Construction has added an average of 15,000 jobs per month so far in 2017.

Private Trade: Professional Transp., Education Leisure & Other Mining & Financial Summary Construction Manufacturing Wholesale Warehousing Information & Business Government Hospitality Logging Activities & Health Services Retail & Utilities Services Services





Manufacturing

Employment in manufacturing increased by 24,000 in October, driven by growth in durable goods manufacturing (+19,000). Within durable goods, computer and electronic products (+5,000) added jobs. Employment in other durable goods components continued to trend up.

Employment in nondurable goods manufacturing changed little in October (+5,000). Chemicals added 4,000 jobs, while employment in the other nondurable component industries changed little.

Summary Mining & Logging

Construction Manufacturing

Trade: Wholesale Retail

Transp., Warehousing II & Utilities

Information Financial Activities

Professional & Business Services Private Education & Health

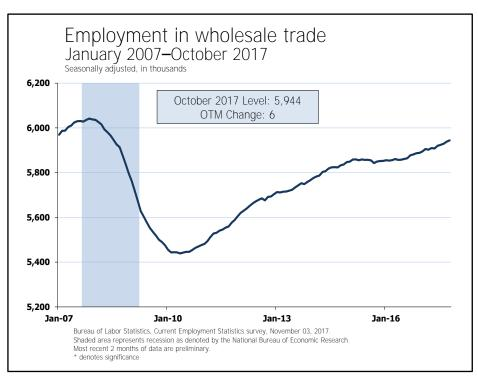
Services

Leisure & Hospitality Other

Services



Wholesale Trade

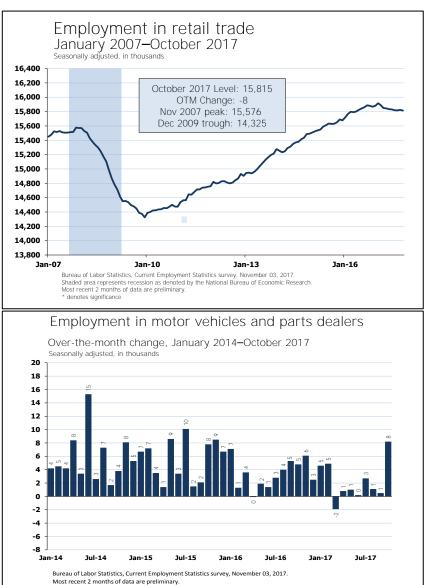


Employment in wholesale trade continued to edge up in October (+6,000), bringing the 12-month net job change to 63,000. Nearly two-thirds of the jobs added over the year were in durable goods.

Since reaching an employment trough in September 2015, wholesale trade has added 102,000 jobs, a gain of 1.7 percent.

Private Trade: Professional Transp., Mining & Financial Education Leisure & Other Summary Construction Manufacturing Wholesale Warehousing Information & Business Government Hospitality Services Logging Activities & Health Retail & Utilities Services Services





Retail Trade

In October, employment in retail trade changed little (-8,000). Since reaching an employment peak in January 2017, retail trade has lost 101,000 jobs.

Employment in motor vehicles and parts dealers increased by 8,000 in October, following little net change over the prior 7 months. All other retail industries experienced little employment change.

Summary Mining & Logging

Construction

Trade: Manufacturing Wholesale Rotail

Transp., Warehousing

Information

Professional & Business

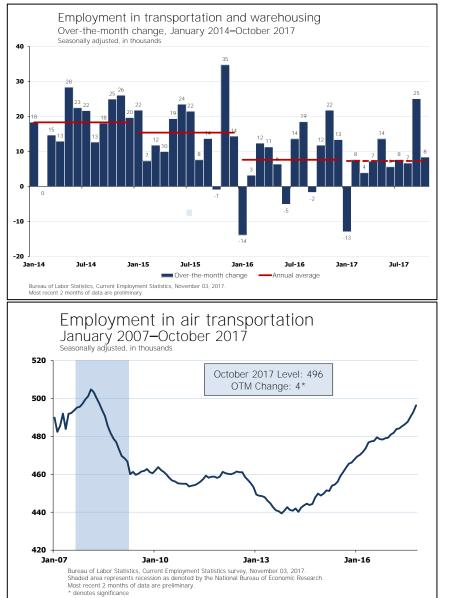
Financial

Activities

Private Education & Health

Leisure & Other Hospitality Services





Transportation and Warehousing

Employment in transportation and warehousing continued to trend up in October (+8,000). So far this year, the industry has added an average 7,000 jobs per month, roughly in line with the 2016 average.

Among the component industries, couriers and messengers (+6,000), air transportation (+4,000), and rail transportation (+300) added jobs. Water transportation experienced a job loss in October (-2,000).

Air transportation added 4,000 jobs in October. Since its most recent employment trough in October 2013, the industry has added 57,000 jobs.

Mining & Summary Construction Manufacturing Logging

Trade: Wholesale Retail

Transp., Warehousing Information & Utilities

Financial Activities Professional & Business Services

Private Education & Health

Services

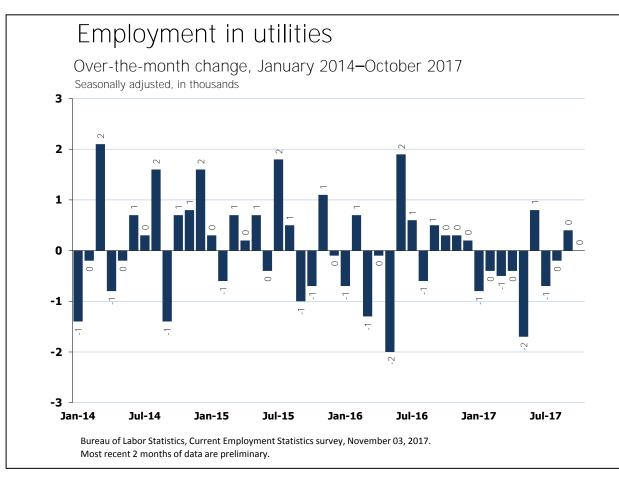
Leisure & Hospitality

Government Services

Other



Utilities

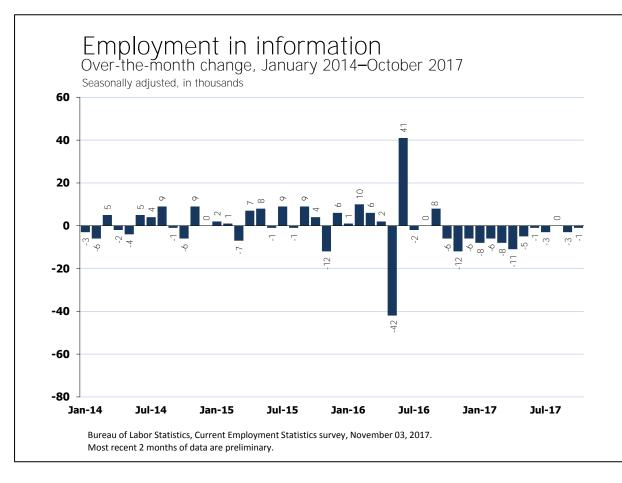


In October, employment in utilities was unchanged and has shown little net change over the year (-3,000).

Private Trade: Professional Transp., Education Leisure & Other Mining & Financial Summary Construction Manufacturing Wholesale Warehousing Information & Business Government Activities Hospitality Logging & Health Services Retail & Utilities Services Services



Information

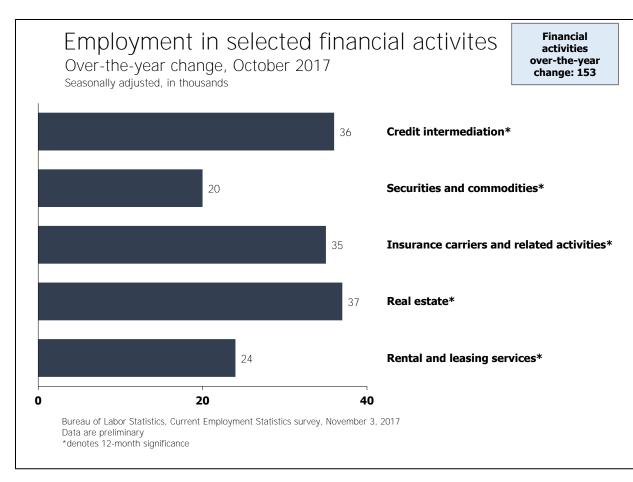


Employment in information was essentially unchanged in October (-1,000). A decline of 5,000 jobs in the telecommunications industry was partially offset by small gains in other component industries. Since the most recent peak in September 2016, information employment has trended down almost every month—a loss totaling 70,000 jobs.

Private Trade: Professional Transp., Leisure & Mining & Financial Education Other Summary Construction Manufacturing Wholesale Warehousing Information & Business Government Activities & Health Hospitality Services Logging Retail & Utilities Services Services



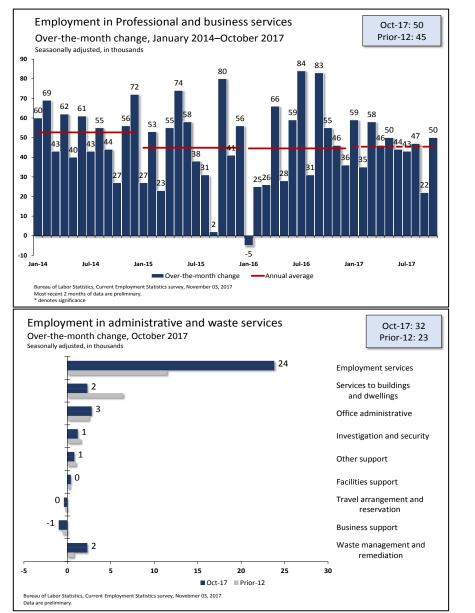
Financial Activities



Employment in financial activities changed little in October (+5,000). Over the past 12 months, however, this industry has added 153,000 jobs. Major component industries experienced significant job gains over that time

Summary	Mining & Logging	Construction	Manufacturing	Trade: Wholesale Retail	Transp., Warehousing & Utilities	Information	Financial Activities	Professional & Business Services	Private Education & Health Services	Leisure & Hospitality	Other Services	Government
---------	---------------------	--------------	---------------	-------------------------------	--	-------------	-------------------------	--	--	--------------------------	-------------------	------------





Professional and Business Services

Professional and business services rose by 50,000 in October. The majority of the employment movement in the industry came in administrative and waste services (+32,000)—above its prior 3-, 6-, and 12-month averages. Of this change, employment services accounted for 24,000 of the jobs added, with the majority being in temporary help services (+18,000).

Employment in professional and technical services (+14,000) and management of companies and enterprises (+4,000) were in line with their prior-months' averages.

Summary

Mining & Construction Manufacturing

Trade: Transp., Wholesale Warehousir Retail & Utilities

Warehousing Information

Financial Activities Professional & Business Services Private Education & Health

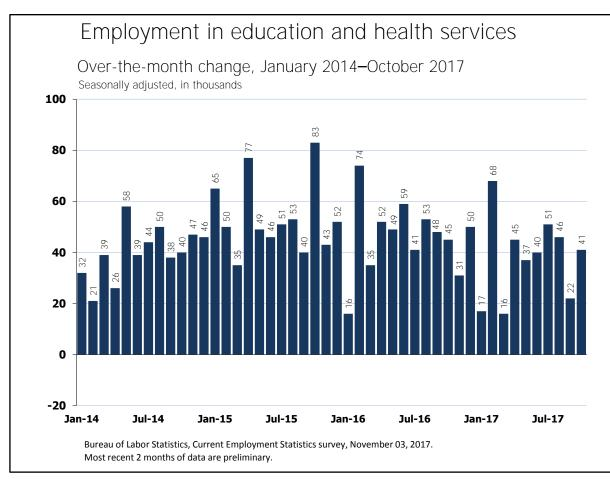
Services

Leisure & Hospitality

Other Services Government



Private Education and Health Services



Private education and health services added 41,000 jobs in October, driven by employment in health care, which rose by 22,000. So far this year, health care has added an average of 24,000 jobs per month. In 2016, employment in health care had risen by an average of 32,000 per month.

Individual and family services, an industry within social assistance, added 16,000 jobs in October. Social assistance has added about 74,000 jobs over the year, with 65,000 of that increase occurring in individual and family services.

Summary

Mining & Construction Logging

Manufacturing

Trade: Transp., Warehousing Wholesale Retail & Utilities

Information

Financial

Activities

Professional & Business Services

Private Education & Health

Services

Leisure &

Other Hospitality Services

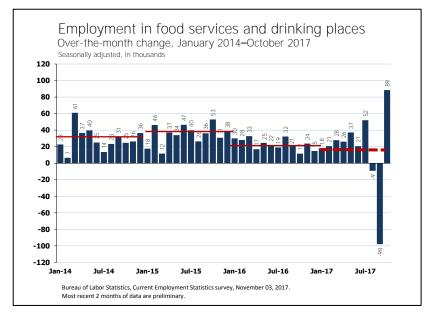




Leisure and Hospitality

NAICS 700 – Leisure and hospitality

Leisure and hospitality employment rose by 106,000 jobs in October, following a sharp decline in September. So far this year, this industry has added 235,000 jobs, an average of 24,000 per month.



NAICS 722 – Food services and drinking places

Food services and drinking places employment experienced a gain in October (+89,000), partially offsetting a large loss in September. The Consumer Confidence Index edged up in October, coinciding with gains experienced within the industry. While the index is at its highest level since December 2000, the current 3-month average employment change (-6,000) shows a recent weakness in food services. The effects of hurricanes Irma and Harvey, as well as current economic trends, are reflected in the employment estimates during this period.

Mining & Summarv Logging

Construction

Manufacturing

Trade: Transp., Wholesale Warehousing Retail & Utilities

Information

Professional & Business Services

Financial

Activities

Private Education

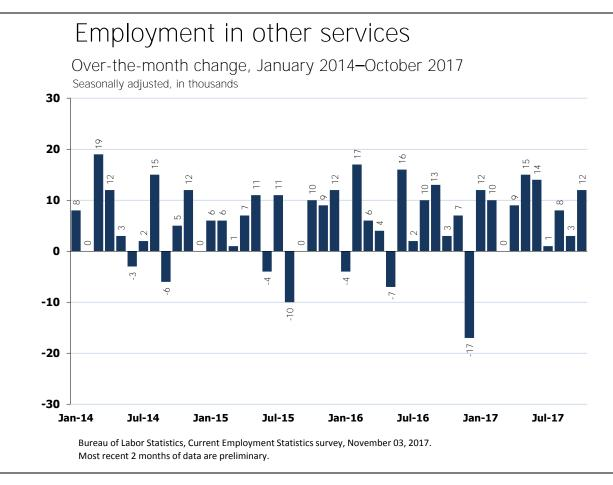
& Health

Services

Leisure & Other Hospitality Services



Other Services

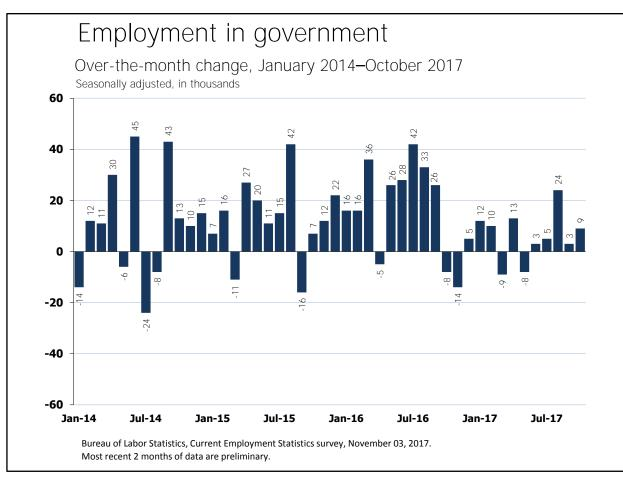


Employment in other services was little changed in October (+12,000). Over the most recent 12 months, however, the industry has added 74,000 jobs, a change of 1.3 percent. Personal and laundry services accounted for 43,000 of the job gains over this period.

Private Trade: Professional Transp., Education Leisure & Other Mining & Financial Summary Construction Manufacturing Wholesale Warehousing Information & Business Government Activities & Health Hospitality Services Logging Retail & Utilities Services Services



Government




Employment in government changed little in October (+9,000). Federal agencies added 5,000 jobs, while in both state and local government were flat. Government employment has risen by an average 6,000 per month thus far in 2017 versus an average gain of 17,000 in 2016.

Private Trade: Professional Transp., Education Leisure & Mining & Financial Other Summary Construction Manufacturing Wholesale Warehousing Information & Business Government Activities & Health Hospitality Services Logging Retail & Utilities Services Services

Current Employment Statistics Highlights

Detailed Industry Employment Analysis



Prepared by Staff of the National Estimates Branch Current Employment Statistics Survey U.S. Bureau of Labor Statistics

202-691-6555 Email CES

CES Analysts

Michael Calvillo Wander Cedeño Steve Crestol Tyler Downing Brittney Forbes Mike McCall John Mullins Michael Osifalujo Edward Park